


SAWFISH

Activities for kids








RELEASE & REPORT

It is important to quickly release and report any sawfish you see to your local fisheries group.


Practice by playing 'Sawfish Hide and Seek'

- 1. Cut out and build the sawfish below
- 2. Have a friend hide the sawfish and start a timer
- 3. Find the sawfish, and then release it by hiding the sawfish for your friend to find
- 4. Report to your friend where you found the sawfish and stop the timer. Then have them look for the sawfish. Compare times to see who can find and release the sawfish the fastest.



SAWFISH & TRASH

Keep sawfishes environment clean and free of trash



HOW TO PLAY

Roll dice or pick numbers 1 - 6 from a hat, and travel through the board.







1.

2.

3.

Land on a TAIL of freely swimming sawfish, travel UP

Land on the TIP of an entangled sawfish, travel DOWN sawfish. Pick up trash to move ahead 5 places.

BE A SAWFISH DETECTIVE

Be a sawfish detective. Learn about sawfish from your parents, online, or books. Then write or draw in the box below what you think is most interesting about sawfish or why you think sawfish are endangered. Share what you find with 2 other people.

There are many things you can do to help sawfish. With your family or teacher, think of and write below 3 ways you can help sawfish. See how many you can do with your friends and family.

sawfishconservationsociety.org